## Calhoun

## Two-Piece Elongated Bowl Toilet



#### **Product Features**

- · 1.28 GPF
- · Gravity-fed Siphon Jet Flush
- · Vitreous China
- · 15-1/2" Elongated Bowl
- · Rough-in: 10"
- · Flush Valve: 3"
- · Trapway: 2" Fully Glazed
- · Water Spot: 8" x 6"
- · Front Mounted Chrome Trip Lever with Brass Arm
- · Sanitary bar on bowl for easy cleaning
- · Quick connect, two-bolt tank-to bowl installation



PF9412FLPK Fill Valve Assembly
PF9412FVPK Flush Valve Assembly
PF5112TLCPPK Chrome Flush Lever

#### **Codes and Certifications**







- · IAPMO/cUPC
- · EPA WaterSense Certified
- · ASME A112.19.2 / CAS B45.1
- · MaP Rated 1000g



Available Colors: White (WH)

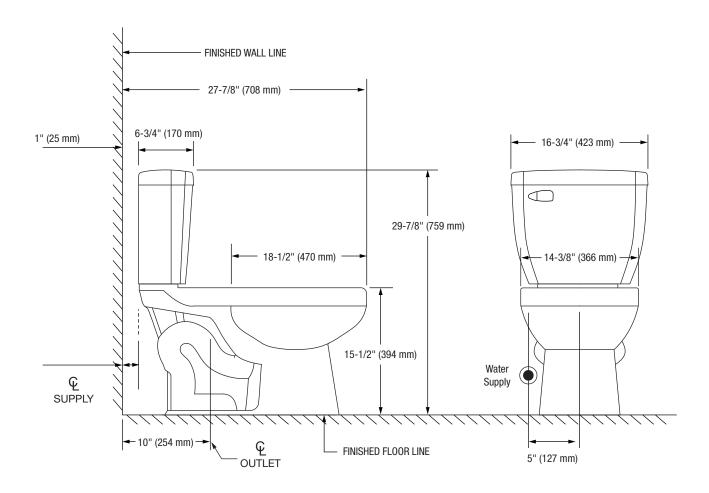
| Tank     |                          |
|----------|--------------------------|
| PF6110WH | 10" Rough-in Tank        |
| Bowl     |                          |
| PF1501WH | Elongated Bowl - 15-1/2" |

This product comes complete with installation, operating, care and maintenance instructions. All PROFLO fixtures carry a lifetime limited warranty on the vitreous china and a 5-year limited warranty on the fittings. **Visit ferguson.com** for detailed warranty information.

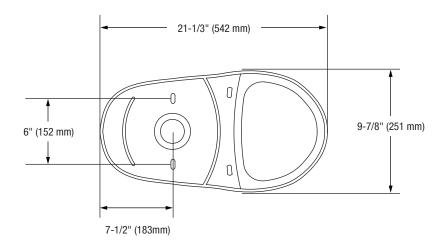


# **Two-Piece Elongated Bowl Toilet**





### **Bowl Footprint Dimensions**



Note: All dimensions and specifications are nominal and may vary: Dimensions of 8" and greater have a tolerances of +3%. Dimensions less than 8" have a tolerances of +5%.

## Calhoun

## Two-Piece Elongated Bowl Toilet



#### **Product Features**

- · 1.28 GPF
- · Gravity-fed Siphon Jet Flush
- · Vitreous China
- · 15-1/2" Elongated Bowl
- · Rough-in: 12"
- · Flush Valve: 3"
- · Trapway: 2" Fully Glazed
- · Water Spot: 8" x 6"
- · Front Mounted Trip Lever with Brass Arm (Chrome/White Available)
- · Sanitary bar on bowl for easy cleaning
- · Quick connect, two-bolt tank-to bowl installation



PF9412FLPK Fill Valve Assembly
PF9412FVPK Flush Valve Assembly
PF5112TLCPPK Chrome Flush Lever

#### **Codes and Certifications**







- · IAPMO/cUPC
- · EPA WaterSense Certified
- · ASME A112.19.2 / CAS B45.1
- · MaP Rated 1000g



Available Colors: White (WH)

**PF1501WH** 

| Tank      |                                     |
|-----------|-------------------------------------|
| PF6112WH  | 12" Rough-in Tank with Chrome Lever |
| PF6112WHM | 12" Rough-in Tank with White Lever  |
| PF6112RWH | 12" Rough-in Right Hand Tank        |
| Bowl      |                                     |

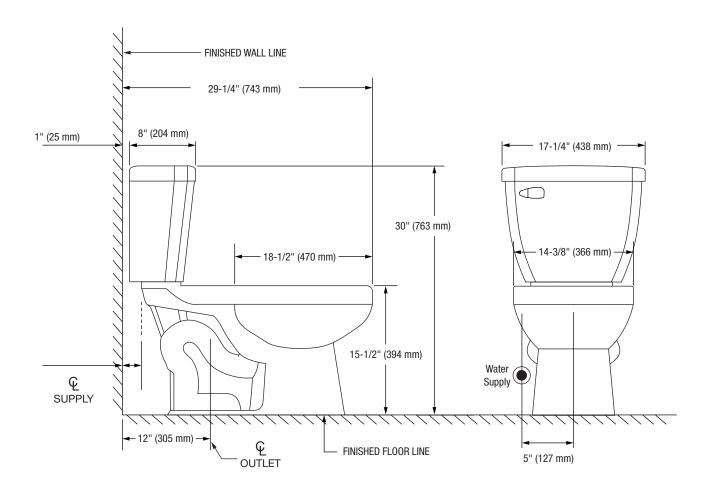
Elongated Bowl - 15-1/2"

This product comes complete with installation, operating, care and maintenance instructions. All PROFLO fixtures carry a lifetime limited warranty on the vitreous china and a 5-year limited warranty on the fittings. **Visit ferguson.com** for detailed warranty information.

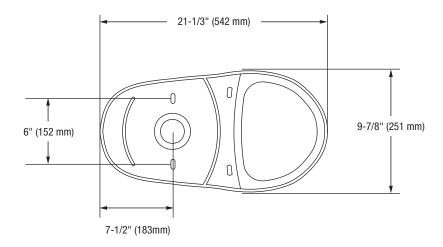


# **Two-Piece Elongated Bowl Toilet**





### **Bowl Footprint Dimensions**



Note: All dimensions and specifications are nominal and may vary: Dimensions of 8" and greater have a tolerances of +3%. Dimensions less than 8" have a tolerances of +5%.

## Calhoun

## Two-Piece Elongated Bowl Toilet



#### **Product Features**

- · 1.28 GPF
- · Gravity-fed Siphon Jet Flush
- · Virteous China
- · 15-1/2" Elongated Bowl
- · Rough-in: 14"
- · Flush Valve: 3"
- · Trapway: 2" Fully Glazed
- · Water Spot: 8" x 6"
- · Front Mounted Chrome Trip Lever with Brass Arm
- · Sanitary bar on bowl for easy cleaning
- · Quick connect, two-bolt tank-to bowl installation



PF9412FLPK Fill Valve Assembly
PF9412FVPK Flush Valve Assembly
PF5112TLCPPK Chrome Flush Lever









- · IAPMO/cUPC
- · EPA WaterSense Certified
- · ASME A112.19.2 / CAS B45.1
- · MaP Rated 1000g



Available Colors: White (WH)

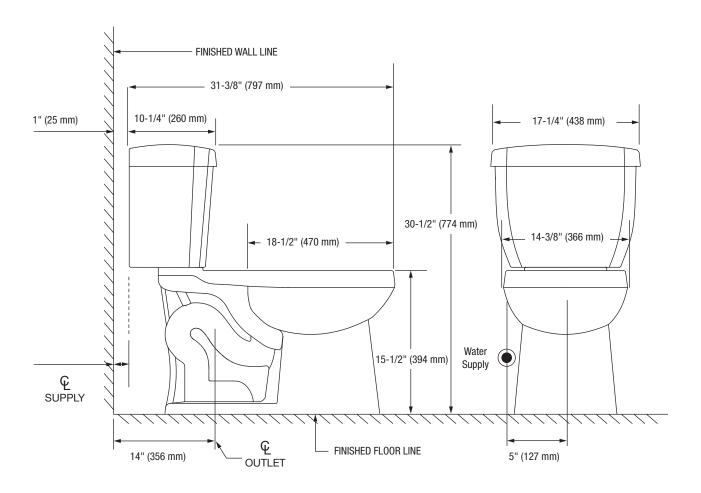
| Tank     |                          |
|----------|--------------------------|
| PF6114WH | 14" Rough-in Tank        |
| Bowl     |                          |
| PF1501WH | Elongated Bowl - 15-1/2" |

This product comes complete with installation, operating, care and maintenance instructions. All PROFLO fixtures carry a lifetime limited warranty on the vitreous china and a 5-year limited warranty on the fittings. **Visit ferguson.com** for detailed warranty information.

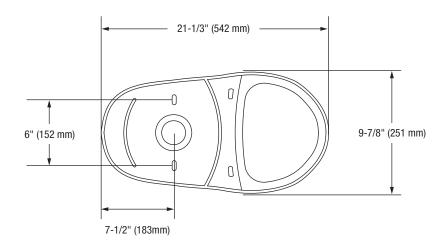


# Two-Piece Elongated Bowl Toilet





### **Bowl Footprint Dimensions**



Note: All dimensions and specifications are nominal and may vary: Dimensions of 8" and greater have a tolerances of +3%. Dimensions less than 8" have a tolerances of +5%.